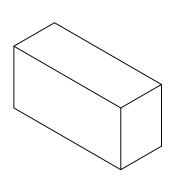
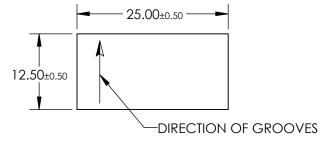
## NOTES:

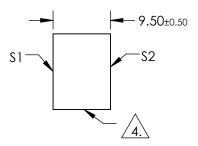
- 1. SUBSTRATE MATERIAL: FLOAT GLASS
- 2. COATING (APPLOW ACROSS CLEAR APERTURE): S1: BARE ALUMINUM S2: NONE
- 3. BLAZE ANGLE: 8° 37' NOMINAL BLAZE WAVELENGTH: 250nm EFFICIENCY: 60-80% @ BLAZE WAVELENGTH

EDGES GROUND /4.\

5. ROHS COMPLIANT







## SPECIFICATIONS SUBJECT TO CHANGE WITHOUT NOTICE DIMENSIONS ARE FOR REFERENCE ONLY

## R DO NOT MANUFACTURE Edmund Optics® PARTS TO THIS DRAWING GRATING DIFF 1200GR 250nm 12.5 x 25 THIRD ANGLE S1 S2 TITLE PROJECTION PLANO PLANO SHAPE SHEET DWG NO ALL DIMS IN mm 11.25 x 22.5 11.25 x 22.5 41039 CLEAR APERTURE 1 OF 1

## FOR INFORMATION ON