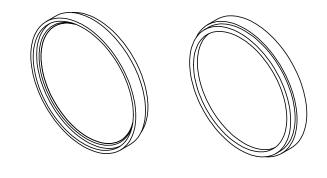
## NOTES:

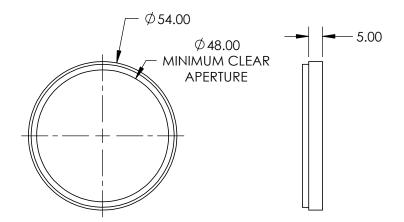
- SUBSTRATE
- 2. SURFACE S2 TO BE PARALLEL WITH SURFACE S1 TO WITHIN 5 arcsec

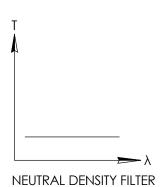


4. POWER, IRREGULARITY, AND SURFACE QUALITY SPECIFICATIONS APPLY ACROSS CLEAR APERTURE

## FOR INFORMATION ONLY: DO NOT MANUFACTURE PARTS TO THIS DRAWING







SPECIFICATIONS SUBJECT TO CHANGE WITHOUT NOTICE DIMENSIONS ARE FOR REFERENCE ONLY

	\$1	\$2			
SHAPE	PLANO	PLANO			
SURFACE QUALITY	80-50	80-50			
CLEAR APERTURE	Ø51	Ø51			
BEVEL	PROTECTIVE AS NEEDED	PROTECTIVE AS NEEDED			
	•				

			Edmund Optics®		
	THIRD ANGLE PROJECTION		TITLE	OD 0.6, M55.0 X 0.75 MOUNTED ABSOI ND FILTER	RPTIVE
<u> </u>	ALL DIMS IN	mm	DWG NO	65018	SHEET